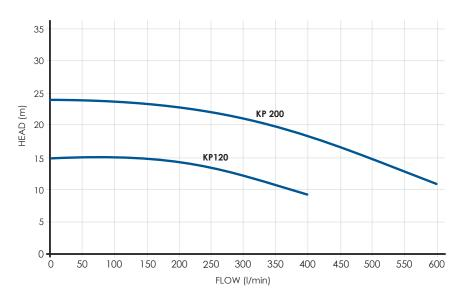
Davies Pumps KP Series

- Cast iron single impeller closed coupled pump
- Ideal for rural or industrial applications such as wash down, transfer or cool water circulation
- Made in Italy







PERFORMANCE GUIDE							
Code	Max Head (m)	Max Flow (I/min)	Max Pressure (PSI)	Inlet (mm)	Outlet (mm)		
PUDAVKP120M	15	400	21	50	50		
PUDAVKP120T	15	400	21	50	50		
PUDAVKP200M	24	600	34	50	50		
PUDAVKP200T	24	600	34	50	50		

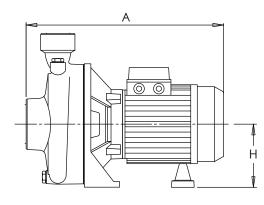
ELECTRICAL DATA									
Code	Current Type	kW	Нр	Amps	RPM/min	Capacitor (µF)	Insulation Class	Voltage (V)	Frequency (Hz)
PUDAVKP120M	Single	0.9	1.2	6	2850	20	F	230	50
PUDAVKP120T	Three	0.9	1.2	2.3	2850	-	F	230/400	50
PUDAVKP200M	Single	1.47	2	11.4	2850	25	F	230	50
PUDAVKP200T	Three	1.47	2	7.5/4.4	2850	-	F	230/400	50

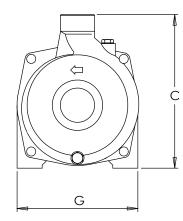


Electric Motors | Drives | Pumps | Bearings | Power Transmission | Workshop Services 06 354 3651 | sales@soco.co.nz | www.soco.co.nz | 471 Tremaine Avenue, Palmerston North

Davies Pumps KP Series

- Cast iron single impeller closed coupled pump
- Ideal for rural or industrial applications such as wash down, transfer or cool water circulation
- Made in Italy





I	DAVIES	PUMPS
AH		

DIMENSIONS + WEIGHTS							
Code	A (mm)	H G (mm) (mm)		C (mm)	Weight (kg)		
PUDAVKP120M	300	97	180	247	15.5		
PUDAVKP120T	300	97	180	147	15.5		
PUDAVKP200M	383	118	228	290	28		
PUDAVKP200T	383	118	228	290	28		



Electric Motors | Drives | Pumps | Bearings | Power Transmission | Workshop Services 06 354 3651 | sales@soco.co.nz | www.soco.co.nz | 471 Tremaine Avenue, Palmerston North